PR Commercial Property Review

Monitoring the Heartbeat of Commercial Real Estate Activity in Nevada County



www.svnhighland.com 530-470-1740

Commercial Real Estate Market Activity, Grass Valley & Nevada City

2nd Quarter 2017

Goldilocks in the House

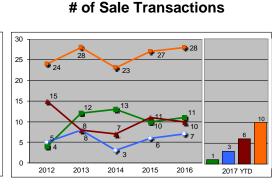
At mid-year 2017, the nation seems to be enjoying what has been referred to as a "Goldilocks" commercial real estate market. In the children's fairy tale. Goldilocks finds the perfect bowl of porridge - not too hot, not too cold, but just right. We currently have roaring stock values, growing GDP, minimal unemployment, rising disposable incomes and increasing spending, which historically would result in rising inflation, market overheating, and a downward turn in the economic cycle. However, this is currently not the case as overall inflation during the first two quarters has been almost non-existent, interest rates remain very low and stable, and commercial property values are rising, but not at the expense of yields and other real estate fundamentals. Seemingly, we are sitting in front of a lovely bowl of porridge!

It's interesting that in such a favorable market, sales volume is down in 2017 compared to 2016, both nationally and locally. Various factors may be contributing to this including gridlock and uncertainty in Washington, dissipating "distressed property" sales, low new supply, and "peak pricing" concerns (where investors sense a bubble and feel upside may be limited). As to peak pricing, this is definitely not the case locally, as Western Nevada County has greatly lagged its immediate neighbors - Bay Area/Sacramento and Truckee/Reno - in price appreciation over the past few years. This leaves Nevada County positioned for greater profit potential than surrounding areas and the promise of a very strong second half 2017.



Lock Richards DRF#01302767

Sale Dollar Volume (Millions) \$60 \$50 \$40 \$34 \$30 \$20



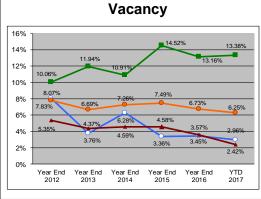
Median "Asking" Rents - Gross (SF/Month)

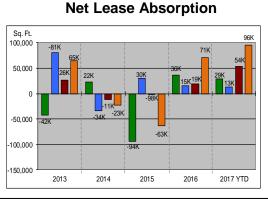


Median "Closed" Sale Prices

Based on 3-Year Moving Averages







Office Industrial Retail All Product Types

Note: Statistics based on SVN proprietary database consisting of approximately 2.4m sq. ft. office (377 props), 1.8m sq. ft. industrial (191 props), and 2.7m sq. ft. retail (363 props), located in Grass Valley & Nevada City areas. We attempt to provide the most accurate data at each quarter's end, however revisions may be made throughout the year accounting for past reporting discrepancies. Vacancy information is based on current market listings and subject to short-term discrepancies due to lag periods between lease signings and tenants occupying; and lease postings and tenants vacating.

Lock Richards, Managing Director lock.richards@svn.com

Sperry Van Ness - Highland Commercial 11300 Willow Valley Rd., Nevada City, CA 95959 Susie Richards, Leasing Advisor susie.richards@svn.com

CPR Commercial Property Review – 2nd Quarter 2017 Monitoring the Heartbeat of Commercial Real Estate Activity in Nevada County

FOR LEASE					
Location	Sq. Ft.	Price Range			
Industrial 416 Crown Point Cir, Grass Valley 13340-13346 Grass Valley Ave, Grass Valley 13355 Grass Valley Ave, Grass Valley 13366 Grass Valley Ave, Grass Valley 12297-12299 Loma Rica Dr, Grass Valley 12505 Loma Rica Dr, Grass Valley 12523 Loma Rica Dr, Grass Valley 13046 Loma Rica Dr, Grass Valley 13046 Loma Rica Dr, Grass Valley 13091 Nevada City Hwy, Grass Valley 143 Spring Hill Dr Ste 1A, Grass Valley 155 Spring Hill Dr #201, Grass Valley 0ffice	8,000 1,564 2,680 7,850 2,550 960 1,344 2,400 47,000 5,082 1,350 2,220	\$0.63 - \$0.63 \$0.64 - \$0.64 \$0.69 - \$0.69 \$0.64 - \$0.64 \$0.60 - \$0.00 \$0.78 - \$0.78 \$0.60 - \$0.55 \$0.35 - \$0.50 \$1.23 - \$1.23 \$0.79 - \$0.79 \$1.20 - \$1.20			
124 S Auburn St, Grass Valley 131 S Auburn St, Grass Valley 430 S Auburn St, Grass Valley 430 S Auburn St, Grass Valley 375 Brunswick Rd, Grass Valley 464-458 Brunswick Rd, Grass Valley 563 Brunswick Rd # 7, Grass Valley 124 Clydesdale Ct, Grass Valley 333 Crown Point Cir, Grass Valley 345 Crown Point Cir, Grass Valley 350 Crown Point Cir, Grass Valley 350 Crown Point Cir, Grass Valley 360 Crown Point Cir, Grass Valley 360 Crown Point Cir, Grass Valley 470 Crown Point Cir, Grass Valley 488 Crown Point Cir, Grass Valley 488 Crown Point Cir, Grass Valley 489 Crown Point Cir, Grass Valley 13100 Grass Valley Ave, Grass Valley 900 E Main St, Grass Valley 900 E Main St, Grass Valley 900 E Main St, Grass Valley 901 - 106 Providence Mine Rd, Nevada City 200 - 208 Providence Mine Rd, Nevada City 351 Providence Mine Rd, Nevada City 352 Providence Mine Rd, Nevada City 353 Providence Mine Rd, Nevada City 354 Providence Mine Rd, Nevada City 357 Providence Mine Rd, Nevada City 400 Providence Mine Rd, Nevada City 506 Sacramento St, Nevada City 507 Sierra College Dr, Grass Valley 508 Spring Hill Dr, Grass Valley 5092-698 Whiting St, Grass Valley 5092-698 Whiting St, Grass Valley 5092-698 Whiting St, Grass Valley	5,100 2,237 1,498 6,791 7,376 1,591 1,852 3,041 815 5,550 12,000 9,603 19,754 11,100 5,168 4,352 3,000 9,200 2,095 6,804 6,676 13,529 1,152 1,530 1,704 1,494 1,800 6,265 72,110 71,985 980 803 1,437 2,500 4,628 8,009 1,620	\$0.55 \$0.55 \$1.57 \$2.00 \$2.00 \$1.28 \$1.73 \$1.98 \$1.10 \$1.10 \$0.97 \$1.45 \$1.55 \$1.40 \$0.60 \$1.39 \$1.40 \$0.60 \$1.39 \$1.18 \$0.85 \$1.62 \$1.62 \$0.65 \$1.40 \$1.20 \$1.10 \$1.20 \$1.10 \$1.20 \$1.10 \$1.55 \$1.40 \$1.20 \$1.40 \$1.55 \$1.40 \$1.20 \$1.10 \$1.55 \$1.40 \$1.20 \$1.10 \$1.55 \$1.40 \$1.55 \$1.40 \$1.55 \$1.40 \$1.55 \$1.40 \$1.55			
563 Brunswick Rd # 10, Grass Valley 150 Glasson Way, Grass Valley 123 Margaret Ln, Grass Valley 590 Searls Ave, Nevada City 280 Sierra College Dr, Grass Valley 300 Sierra College Dr #250, Grass Valley 404 Sierra College Dr, Grass Valley	1,463 5,720 2,300 1,500 6,000 1,740 5,376	\$1.20 - \$1.20 \$1.00 - \$1.20 \$1.93 - \$1.93 \$2.15 - \$2.15 \$2.00 - \$2.00 \$1.90 - \$1.90			
Retail 650 Freeman Ln, Grass Valley 533-537 E Main St, Grass Valley 840 E Main St, Grass Valley 671 Maltman Dr, Grass Valley 111 W McKnight Way, Grass Valley 138 Mill St, Grass Valley 2032 - 2118 Nevada City Hwy, Grass Valley 521 Searls Ave, Nevada City 399-471 Sutton Way, Grass Valley	11,960 14,567 12,760 1,200 6,906 2,732 10,669 4,000 2,826	\$2.20 - \$2.20 \$1.15 - \$1.15 \$1.50 - \$1.60 \$1.00 - \$1.00 \$1.58 - \$1.58 \$1.39 - \$1.39 \$1.76 - \$1.76 \$1.50 - \$1.50 \$1.25 - \$1.25			

FOR S	SALE		
Location	Sq. Ft.	Price	Price/SF
Industrial	-		
10662 E Bennett Rd, Grass Valley	5,202	\$695,000	\$133.60
11958 Charles Dr, Grass Valley	1,750	\$232,000	\$132.57
12150 Charles Dr #4, Grass Valley	1,577	\$224,000	\$142.04
850-866 Idaho Maryland Rd, Grass Valley	2,680	\$430,000	\$160.45
12523 Loma Rica Dr, Grass Valley	1,344 47.000	\$130,000 \$2.400.000	\$96.73 \$51.06
2391 Nevada City Hwy, Grass Valley Office	47,000	\$2,400,000	φ51.06
430 S Auburn St, Grass Valley	1,498	\$397,000	\$265.02
563 Brunswick Rd # 7, Grass Valley	1,591	\$199,000	\$125.08
256 Buena Vista St A-F, Grass Valley	7,156	\$670,000	\$93.63
312 Colfax Ave, Grass Valley	1,635	\$299,000	\$182.87
333 Crown Point Cir, Grass Valley	16,700	\$2,289,000	\$137.07
400 Crown Point Cir, Grass Valley	19,754	\$1,249,000	\$63.23
900 E Main St, Grass Valley	23,500	\$2,750,000	\$117.02
111 Margaret Lane, Grass Valley	2,679	\$495,000	\$184.77
131 Mill St, Grass Valley	10,560	\$1,250,000	\$118.37
351 Providence Mine Rd, Nevada City	1,152	\$275,000	\$238.72
352 Providence Mine Rd, Nevada City 353 Providence Mine Rd, Nevada City	1,530 1,704	\$299,000 \$349,000	\$195.42 \$204.81
354 Providence Mine Rd, Nevada City	1,704	\$395.000	\$264.39
357 Providence Mine Rd, Nevada City	1,800	\$399.000	\$221.67
715 Zion St, Nevada City	2,074	\$625,000	\$301.35
Medical/Dental	_,~.	4020,000	40000
150 Glasson Way, Grass Valley	6,462	\$1,250,000	\$193.44
1061 E Main St # 103, Grass Valley	1,224	\$146,800	\$119.93
300 Sierra College Dr #165, Grass Valley	3,634	\$1,450,000	\$321.15
404 Sierra College Dr, Grass Valley	5,376	\$1,450,000	\$269.72
Retail	2.720	# F40,000	0440.07
150 S Auburn St, Grass Valley	3,738	\$549,000	\$146.87 \$212.30
124 Bank St, Grass Valley 448 Colfax Ave, Grass Valley	3,886 3,520	\$825,000 \$325,000	\$92.33
930 Idaho Maryland Rd, Grass Valley	3,944	\$585,000	\$148.33
202 W Main St, Grass Valley	1.650	\$479,000	\$290.30
217 W Main St, Grass Valley	1,188	\$439,000	\$369.53
535 Mill St, Grass Valley	5,112	\$675,000	\$132.04
110 S Pine St, Nevada City	2,948	\$699,000	\$237.11
1125-1165 Sutton Way, Grass Valley	24,539	\$3,950,000	\$160.97

RECENT TRANSACTIONS					
Location	Sq. Ft.	Sale/Lease	Close Date		
12289 -12291 Loma Rica Dr, Grass Valley	2,700	Sale	4/17/2017		
109 Margaret Ln, Grass Valley	1,792	Leased	4/21/2017		
231 E Main St, Grass Valley	2,264	Sale	4/21/2017		
131-139 Joerschke Dr, Grass Valley	11,000	Leased	4/24/2017		
450 Colfax Ave, Grass Valley	4,308	Sale	5/8/2017		
19729 Cerrito Rd, Grass Valley	1,678	Sale	5/10/2017		
470 S Auburn St, Grass Valley	4,798	Sale	5/12/2017		
318 Broad St, Nevada City	2,220	Sale	6/2/2017		
345 Crown Point Cir, Grass Valley	2,357	Leased	6/9/2017		
580 Brunswick Rd, Grass Valley	Land	Sale	6/15/2017		
12481 Charles Dr, Grass Valley	Land	Sale	6/15/2017		
12555 Loma Rica Dr, Grass Valley	8,400	Leased	6/22/2017		

IN THE WORKS

Location - Description

2391 Nevada City Hwy, GV – "Tractor Supply" Anchored Retail Center – Start 2017 500 Idaho Maryland Rd, GV – Two Planned 22,500 SF Trailer Mfg. Buildings, Start 2017 12871 Loma Rice Drive, GV – 32,000 SF Mini-Storage Facility, Start 2017

340 Railroad Ave, GV - 3,200 SF Planned Auto Repair Shop, Start 2017

141 E Main St., GV - Planned 7,000+ SF Brewery & Tap Room, Start 2017

464 Sutton Way, GV - Planned 5,000+ SF Brew Pub, Start 2017

900 Sutton Way, GV - DMV New Construction, 7,600 SF, Completion Late 2017

Dorsey Dr & Hwy 49, GV - Planned 220,000 SF Community Shopping Center, Start 2018 580 Brunswick Rd, GV - River Valley Community Bank, 3,500 SF Bank. Start 2018 Bear River Mill site, La Barr Meadows Rd, GV - Planned Industrial Park, Unknown Start E. Main St/W. Olympia Dr, GV - Planned 44K SF Hotel with 9K SF Retail, Unknown Start

Lock Richards, Managing Director lock.richards@svn.com 530.470.1740x1

Susie Richards, Leasing Advisor susie.richards@svn.com 530.470.1740x2

